

35 SIMULIA



ABAQUS UNIFIED FEA

SIMULATE REALISTIC PERFORMANCE WITH ADVANCED MULTIPHYSICS SOLUTIONS



ABAQUS UNIFIED FEA

Industry Challenges

In the race to deliver new and innovative products to market faster, manufacturers face many challenges, including globalization, cost reductions, and shorter development cycles. To gain a competitive advantage in the marketplace, manufacturers have started to leverage the robust capabilities of realistic simulation to lessen dependency on physical testing, reduce part weight, or evaluate the use of alternative materials during the product design phase to ensure optimum product performance.

Abagus Unified FEA Solution

SIMULIA delivers a scalable suite of unified analysis products that allow all users, regardless of their simulation expertise or domain focus, to collaborate and seamlessly share simulation data and approved methods without loss of information fidelity.

The Abaqus Unified FEA product suite offers powerful and complete solutions for both routine and sophisticated engineering problems covering a vast spectrum of industrial applications.

Best-in-class companies are taking advantage of Abaqus Unified FEA to consolidate their processes and tools, reduce costs and inefficiencies, and gain a competitive advantage.

Perform seamless parameter updating for design iterations with bidirectional associativity in Abaqus.

KEY BENEFITS

FEA and Multiphysics

- · Linear and nonlinear
- Coupled physics: structural acoustics, thermal-electrical, and more
- Electromagnetics and smoothed particle hydrodynamics

Complex Materials

 Rubbers, thermo-plastics, powder metals, human tissue, soil, composites, and more

Complex Assemblies

• Flexible multibody dynamics, controls, and joint behavior

Contact, Fracture & Failure

• Crack, impact, and crash events

High-Performance Computing

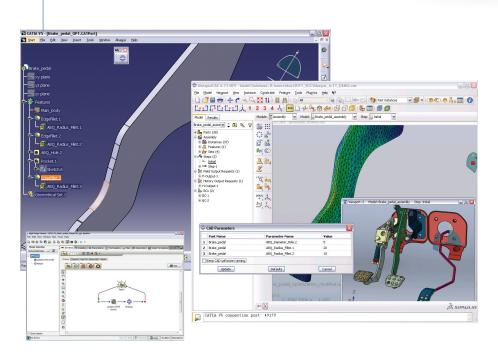
• Scaling from 4 to 256 cores for rapid turnaround and large-scale analyses

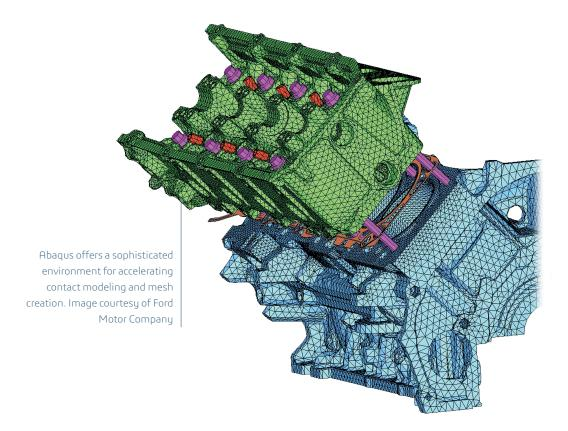
Model Preparation and Results Interpretation

• Automation tools for customization of standard workflows

Partners

• Over 100 value-added solutions for Abaqus to address numerous industry processes





MODELING

Abaqus offers a hybrid modeling approach that enables users to work with geometry-based data alongside imported meshes without associated geometry. It also provides a powerful modeling and visualization environment focused on complete support of Abaqus solver technology, customization capabilities, proven capture and reuse of analysis workflows, and the flexibility to implement user-defined subroutines.

Feature-based, parametric modeling also makes Abaqus/CAE a highly efficient and effective pre- and postprocessor for every analysis need. Abaqus/CAE enables users to leverage the complete range of Abaqus analysis functionality, such as acoustics, connectors, damage, fracture, and failure. Familiar Abaqus concepts such as steps, interactions, sections, and materials make the user interface highly intuitive.

Geometry

Parts and assemblies can be created using the constraintdriven sketcher, or imported from CAD systems. In addition, CAD associative interfaces for CATIA V6, CATIA V5, SolidWorks, and Pro/ENGINEER allow the synchronization and rapid analysis iterations of CAD and CAE assemblies.

Meshing

Abaqus/CAE offers a comprehensive meshing environment and provides a variety of sophisticated approaches for simplifying and speeding up mesh creation.

Contact

Abaqus provides comprehensive contact modeling capabilities, including the ability to model interactions between deformable bodies, rigid bodies, and self-contact. Abaqus automatically detects contact between different bodies, dramatically reducing missed contact definitions and time required to define contact in complex assemblies.

Specialized Techniques

The direct cyclic procedure provides a computationally efficient way to analyze steady-state response to cyclic loading, which is useful in applications where thermal fatigue is of concern, such as in electronics or powertrain.

Adaptive remeshing in Abaqus alleviates uncertainty in mesh creation by automatically remeshing only where necessary to ensure accuracy.

The hydrostatic fluid cavity capability provides a simplified means to predict the mechanical response of structures, such as pressure vessels, hydraulically-driven mechanisms, or tires.

Advanced Materials

Increasing regulations, environmental concerns, and the need for lighter, more efficient products are forcing designers to seek out new materials such as lead-free solder, composites, and polymers. The Abaqus product suite provides an extensive library of material models that can be used to simulate the realistic behavior of biological tissue and traditional engineering materials, such as metals and rubber.

ADVANCED ANALYSIS

Linear & Nonlinear

The implicit solution technology in Abaqus is ideal for solving static and low-speed dynamic events, such as sealing pressure in a gasket joint or crack propagation in a composite airplane fuselage.

In addition to providing basic and advanced linear analysis capabilities, Abaqus also supports the general application of linear analysis techniques in cases where the linear response can depend on prior nonlinear load history, such as vibration of rotating machinery or the response of building structures due to earthquake loading.

The explicit solution technology employed by Abaqus is well-suited for high-speed dynamic events, such as consumer electronics drop testing, automotive crashworthiness, and ballistic impact.

Multiphysics

Many industrial applications today involve the interaction of multiple physical phenomena. For example, in order to design safe and effective drug-eluting stents, engineers must account for the interplay between blood flow and stent deformation.

To address these applications, Abaqus provides robust multiphysics capabilities, including thermal-stress, thermal-electrical, low-frequency electromagnetics, structural-acoustics, and fluid flow through porous media.

The Computational Fluid Dynamics (CFD) capability in Abaqus provides technology for simulating incompressible fluid flow, including turbulence and deforming meshes, such as cooling of an automotive exhaust manifold or blood flow through an artery.

Abaqus also supports coupling of independent and external CFD software to perform Fluid-Structure Interaction (FSI) analysis, including smoothed particle hydrodynamics and Coupled Eulerian-Lagrangian (CEL).

Robustness and accuracy, combined with ease-of-use and high-performance computing, make Abaqus indispensible for simulating material and product behavior under real-world operating conditions.

112

128

High-Performance Computing

n

16

32

48

Reducing analysis turnaround time enables the examination of multiple and more detailed design scenarios. The distributed memory parallel direct solver technology in Abaqus sets a new benchmark for the industry, demonstrating impressive scaling and robustness. The parallel implementation of explicit dynamics in Abaqus, based on domain decomposition technology, greatly accelerates the solution process and boosts productivity.

100%

A benchmark of three different models, ranging from 5 to 9 million degrees of freedom (DOF), shows a decrease in overall cost and runtime as the number of cores increases. In this example, the best balance of cost and speed occurs at 64 cores.

64


Number of cores

80

96


Visualization

The comprehensive set of best-in-class visualization capabilities in Abaqus helps users interpret and communicate model data and analysis results. Visual diagnostics enable the progress of analyses to be tracked and assessed easily. Very large, complex models can be visualized using a wide range of options, including contour, path, X–Y, and ply stack plots. In addition, results in specific regions can be evaluated using display groups, view cuts, and free-body display.



The Stream toolset in Abaqus enables users to visualize fluid flow data by placing a rake, or a line segment with a number of points specified along its length, allowing the display of fluid flow in the model. An example application is a conjugate heat transfer analysis of an exhaust manifold.





Our **3D**EXPERIENCE Platform powers our brand applications, serving 12 industries, and provides a rich portfolio of industry solution experiences.

Dassault Systèmes, the **3D**EXPERIENCE Company, provides business and people with virtual universes to imagine sustainable innovations. Its world-leading solutions transform the way products are designed, produced, and supported. Dassault Systèmes' collaborative solutions foster social innovation, expanding possibilities for the virtual world to improve the real world. The group brings value to over 170,000 customers of all sizes in all industries in more than 140 countries. For more information, visit **www.3ds.com**.

Europe/Middle East/Africa

Dassault Systèmes 10, rue Marcel Dassault CS 40501 78946 Vélizy-Villacoublay Cedex France

Asia-Pacific

Dassault Systèmes Pier City Shibaura Bldg 10F 3-18-1 Kaigan, Minato-Ku Tokyo 108-002 Japan

Americas

Dassault Systèmes 175 Wyman Street Waltham, Massachusetts 02451-1223 USA

